Transport Area Working Group Internet-Draft Intended status: Best Current Practice Expires: June 16, 2016 J. Saldana University of Zaragoza D. Wing Cisco Systems J. Fernandez Navajas University of Zaragoza M. Perumal Ericsson F. Pascual Blanco Telefonica I+D December 14, 2015

Tunneling Compressing and Multiplexing (TCM) Traffic Flows. Reference Model draft-saldana-tsvwg-tcmtf-10

Abstract

Tunneling, Compressing and Multiplexing (TCM) is a method for improving the bandwidth utilization of network segments that carry multiple small-packet flows in parallel sharing a common path. The method combines different protocols for header compression, multiplexing, and tunneling over a network path for the purpose of reducing the bandwidth consumption. The amount of packets per second can be reduced at the same time.

This document describes the TCM framework and the different options which can be used for each of the three layers (header compression, multiplexing and tunneling).

Status of This Memo

This Internet-Draft is submitted to IETF in full conformance with the provisions of BCP 78 and BCP 79.

Internet-Drafts are working documents of the Internet Engineering Task Force (IETF). Note that other groups may also distribute working documents as Internet-Drafts. The list of current Internet-Drafts is at http://datatracker.ietf.org/drafts/current/.

Internet-Drafts are draft documents valid for a maximum of six months and may be updated, replaced, or obsoleted by other documents at any time. It is inappropriate to use Internet-Drafts as reference material or to cite them other than as "work in progress."

This Internet-Draft will expire on June 16, 2016.

Saldana, et al.

Expires June 16, 2016

[Page 1]

Copyright Notice

Copyright (c) 2015 IETF Trust and the persons identified as the document authors. All rights reserved.

This document is subject to BCP 78 and the IETF Trust's Legal Provisions Relating to IETF Documents (http://trustee.ietf.org/license-info) in effect on the date of publication of this document. Please review these documents carefully, as they describe your rights and restrictions with respect to this document.

Table of Contents

| 1 | l. Introduction | . 3 |
|---|--|------|
| | 1.1. Requirements Language | . 3 |
| | 1.2. Bandwidth efficiency of flows sending small packets | |
| | 1.2.1. Real-time applications using RTP | . 3 |
| | 1.2.2. Real-time applications not using RTP | . 4 |
| | 1.2.3. Other applications generating small packets | |
| | 1.2.4. Optimization of small-packet flows | |
| | 1.2.5. Energy consumption considerations | |
| | 1.3. Terminology | . 6 |
| | 1.4. Scenarios of application | . 7 |
| | 1.4.1. Multidomain scenario | . 7 |
| | 1.4.2. Single domain | . 8 |
| | 1.4.3. Private solutions | . 9 |
| | 1.4.4. Mixed scenarios | . 11 |
| | 1.5. Potential beneficiaries of TCM optimization | . 12 |
| | 1.6. Current Standard for VoIP | . 13 |
| | 1.7. Current Proposal | |
| 2 | 2. Protocol Operation | . 15 |
| | 2.1. Models of implementation | |
| | 2.2. Choice of the compressing protocol | . 16 |
| | 2.2.1. Context Synchronization in ECRTP | |
| | 2.2.2. Context Synchronization in ROHC | |
| | 2.3. Multiplexing | |
| | 2.4. Tunneling | |
| | 2.4.1. Tunneling schemes over IP: L2TP and GRE | . 19 |
| | 2.4.2. MPLS tunneling | |
| | 2.5. Encapsulation Formats | . 19 |
| 3 | 3. Contributing Authors | |
| | 4. Acknowledgements | |
| | 5. IANA Considerations | |
| - | 5. Security Considerations | |
| - | 7. References | |
| , | 7.1. Normative References | |
| | 7.2. Informative References | |
| | | · 20 |

Saldana, et al.

Expires June 16, 2016

[Page 2]

1. Introduction

This document describes a way to combine different protocols for header compression, multiplexing and tunneling to save bandwidth for applications that generate long-term flows of small packets.

1.1. Requirements Language

The key words "MUST", "MUST NOT", "REQUIRED", "SHALL", "SHALL NOT", "SHOULD", "SHOULD NOT", "RECOMMENDED", "MAY", and "OPTIONAL" in this document are to be interpreted as described in RFC 2119 [RFC2119].

1.2. Bandwidth efficiency of flows sending small packets

The interactivity demands of some real-time services (VoIP, videoconferencing, telemedicine, video surveillance, online gaming, etc.) make the applications generate a traffic profile consisting of high rates of small packets, which are necessary in order to transmit frequent updates between the two extremes of the communication. These services also demand low network delays. In addition, some other services also use small packets, although they are not delay-sensitive (e.g., instant messaging, M2M packets sending collected data in sensor networks or IoT scenarios using wireless or satellite links). For both the delay-sensitive and delay-insensitive applications, their small data payloads incur significant overhead.

When a number of flows based on small packets (small-packet flows) share the same path, their traffic can be optimized by multiplexing packets belonging to different flows. As a consequence, bandwidth can be saved and the amount of packets per second can be reduced. If a number of small packets are waiting in the buffer, they can be multiplexed and transmitted together. In addition, if a transmission queue has not already been formed but multiplexing is desired, it is necessary to add a delay in order to gather a number of packets. This delay has to be maintained under some threshold if the service presents tight delay requirements. It is a believed fact that this delay and jitter can be of the same order of magnitude or less than other common sources of delay and jitter currently present on the Internet without causing harm to flows that employ congestion control based on delay.

1.2.1. Real-time applications using RTP

The first design of the Internet did not include any mechanism capable of guaranteeing an upper bound for delivery delay, taking into account that the first deployed services were e-mail, file

Saldana, et al.

Expires June 16, 2016

[Page 3]

transfer, etc., in which delay is not critical. RTP [RTP] was first defined in 1996 in order to permit the delivery of real-time contents. Nowadays, although a variety of protocols are used for signaling real-time flows (SIP [SIP], H.323 [H.323], etc.), RTP has become the standard par excellence for the delivery of real-time content.

RTP was designed to work over UDP datagrams. This implies that an IPv4 packet carrying real-time information has to include (at least) 40 bytes of headers: 20 for the IPv4 header, 8 for UDP, and 12 for RTP. This overhead is significant, taking into account that many real-time services send very small payloads. It becomes even more significant with IPv6 packets, as the basic IPv6 header is twice the size of the IPv4 header. Table 1 illustrates the overhead problem of VoIP for two different codecs.

| IPv4 | IPv6 |
|-------------------------------|-------------------------------|
| IPv4+UDP+RTP: 40 bytes header | IPv6+UDP+RTP: 60 bytes header |
| G.711 at 20 ms packetization: | G.711 at 20 ms packetization: |
| 25% header overhead | 37.5% header overhead |
| G.729 at 20 ms packetization: | G.729 at 20 ms packetization: |
| 200% header overhead | 300% header overhead |

Table 1: Efficiency of different voice codecs

1.2.2. Real-time applications not using RTP

At the same time, there are many real-time applications that do not use RTP. Some of them send UDP (but not RTP) packets, e.g., First Person Shooter (FPS) online games [First-person], for which latency is very critical. The quickness and the movements of the players are important, and can decide the result of the game. In addition to latency, these applications may be sensitive to jitter and, to a lesser extent, to packet loss, since they implement mechanisms for packet loss concealment [Gamers].

1.2.3. Other applications generating small packets

Other applications without delay constraints are also becoming popular. Some examples are instant messaging, M2M packets sending collected data in sensor networks using wireless or satellite links, IoT traffic generated in Constrained RESTful Environments, where UDP packets are employed [RFC7252]. The number of wireless M2M (machineto-machine) connections is steady growing since a few years, and a share of these is being used for delay-intolerant applications, e.g.,

Saldana, et al.

Expires June 16, 2016

[Page 4]

industrial SCADA (Supervisory Control And Data Acquisition), power plant monitoring, smart grids, asset tracking.

1.2.4. Optimization of small-packet flows

In the moments or places where network capacity gets scarce, allocating more bandwidth is a possible solution, but it implies a recurring cost. However, including optimization techniques between a pair of network nodes (able to reduce bandwidth and packets per second) when/where required is a one-time investment.

In scenarios including a bottleneck with a single Layer-3 hop, header compression standard algorithms [cRTP], [ECRTP], [IPHC], [ROHC] can be used for reducing the overhead of each flow, at the cost of additional processing.

However, if header compression is to be deployed in a network path including several Layer-3 hops, tunneling can be used at the same time in order to allow the header-compressed packets to travel endto-end, thus avoiding the need to compress and decompress at each intermediate node. In these cases, compressed packets belonging to different flows can be multiplexed together, in order to share the tunnel overhead. In this case, a small multiplexing delay will be required as a counterpart, in order to join a number of packets to be sent together. This delay has to be maintained under a threshold in order to grant the delay requirements.

A series of recommendations about delay limits have been summarized in [I-D.suznjevic-dispatch-delay-limits], in order to maintain this additional delay and jitter in the same order of magnitude than other sources of jitter currently present on the Internet.

A demultiplexer and a decompressor are necessary at the end of the common path, so as to rebuild the packets as they were originally sent, making traffic optimization a transparent process for the origin and destination of the flow.

If only one stream is tunneled and compressed, then little bandwidth savings will be obtained. In contrast, multiplexing is helpful to amortize the overhead of the tunnel header over many payloads. The obtained savings grow with the number of flows optimized together [VoIP_opt], [FPS_opt].

All in all, the combined use of header compression and multipexing provides a trade-off: bandwidth can be exchanged by processing capacity (mainly required for header compression and decompression) and a small additional delay (required for gathering a number of packets to be multiplexed together).

Saldana, et al.

Expires June 16, 2016

[Page 5]

The processing delay can be kept really low. It has been shown that the additional delay can be in the order of 250 microseconds for commodity hardware [Simplemux_CIT].

1.2.5. Energy consumption considerations

As an additional benefit, the reduction of the sent information, and especially the reduction of the amount of packets per second to be managed by the intermediate routers, can be translated into a reduction of the overall energy consumption of network equipment. According to [Efficiency] internal packet processing engines and switching fabric require 60% and 18% of the power consumption of high-end routers respectively. Thus, reducing the number of packets to be managed and switched will reduce the overall energy consumption. The measurements deployed in [Power] on commercial routers corroborate this: a study using different packet sizes was presented, and the tests with big packets showed a reduction of the energy consumption, since a certain amount of energy is associated to header processing tasks, and not only to the sending of the packet itself.

All in all, another trade-off appears: on the one hand, energy consumption is increased in the two extremes due to header compression processing; on the other hand, energy consumption is reduced in the intermediate nodes because of the reduction of the number of packets transmitted. This tradeoff should be explored more deeply.

1.3. Terminology

This document uses a number of terms to refer to the roles played by the entities using TCM.

o native packet

A packet sent by an application, belonging to a flow that can be optimized by means of TCM.

o native flow

A flow of native packets. It can be considered a "small-packet flow" when the vast majority of the generated packets present a low payload-to-header ratio.

o TCM packet

A packet including a number of multiplexed and header-compressed native ones, and also a tunneling header.

Saldana, et al.

Expires June 16, 2016

[Page 6]

o TCM flow

A flow of TCM packets, each one including a number of multiplexed header-compressed packets.

o TCM optimizer

The host where TCM optimization is deployed. It corresponds to both the ingress and the egress of the tunnel transporting the compressed and multiplexed packets.

If the optimizer compresses headers, multiplexes packets and creates the tunnel, it behaves as a "TCM-Ingress Optimizer", or "TCM-IO". It takes native packets or flows and "optimizes" them.

If it extracts packets from the tunnel, demultiplexes packets and decompresses headers, it behaves as a "TCM-Egress Optimizer", or "TCM-EO". The TCM-Egress Optimizer takes a TCM flow and "rebuilds" the native packets as they were originally sent.

o TCM session

The relationship between a pair of TCM optimizers exchanging TCM packets.

o policy manager

A network entity which makes the decisions about TCM optimization parameters (e.g., multiplexing period to be used, flows to be optimized together), depending on their IP addresses, ports, etc. It is connected with a number of TCM optimizers, and orchestrates the optimization that takes place between them.

1.4. Scenarios of application

Different scenarios of application can be considered for the Tunneling, Compressing and Multiplexing solution. They can be classified according to the domains involved in the optimization:

1.4.1. Multidomain scenario

In this scenario, the TCM tunnel goes all the way from one network edge (the place where users are attached to the ISP) to another, and therefore it can cross several domains. As shown in Figure 1, the optimization is performed before the packets leave the domain of an ISP; the traffic crosses the Internet tunnelized, and the packets are rebuilt in the second domain.

Saldana, et al.

Expires June 16, 2016

[Page 7]




Figure 1

Note that this is not from border to border (where ISPs connect to the Internet, which could be covered with specialized links) but from an ISP to another (e.g., managing all traffic from individual users arriving at a Game Provider, regardless users' location).

Some examples of this could be:

- o An ISP may place a TCM optimizer in its aggregation network, in order to tunnel all the packets belonging to a certain service, sending them to the application provider, who will rebuild the packets before forwarding them to the application server. This will result in savings for both actors.
- o A service provider (e.g., an online gaming company) can be allowed to place a TCM optimizer in the aggregation network of an ISP, being able to optimize all the flows of a service (e.g., VoIP, an online game). Another TCM optimizer will rebuild these packets once they arrive to the network of the provider.

1.4.2. Single domain

In this case, TCM is only activated inside an ISP, from the edge to border, inside the network operator. The geographical scope and network depth of TCM activation could be on demand, according to traffic conditions.

If we consider the residential users of real-time interactive applications (e.g., VoIP, online games generating small packets) in a town or a district, a TCM optimizing module can be included in some network devices, in order to group packets with the same destination. As shown in Figure 2, depending on the number of users of the application, the packets can be grouped at different levels in DSL fixed network scenarios, at gateway level in LTE mobile network scenarios or even in other ISP edge routers. TCM may also be applied

Saldana, et al.

Expires June 16, 2016

[Page 8]

for fiber residential accesses, and in mobile networks. This would reduce bandwidth requirements in the provider aggregation network.

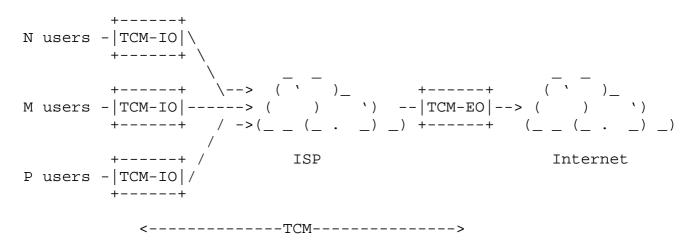


Figure 2

At the same time, the ISP may implement TCM capabilities within its own MPLS network in order to optimize internal network resources: optimizing modules can be embedded in the Label Edge Routers of the network. In that scenario MPLS will act as the "tunneling" layer, being the tunnels the paths defined by the MPLS labels and avoiding the use of additional tunneling protocols.

Finally, some networks use cRTP [cRTP] in order to obtain bandwidth savings on the access link, but as a counterpart considerable CPU resources are required on the aggregation router. In these cases, by means of TCM, instead of only saving bandwidth on the access link, it could also be saved across the ISP network, thus avoiding the impact on the CPU of the aggregation router.


1.4.3. Private solutions

End users can also optimize traffic end-to-end from network borders. TCM is used to connect private networks geographically apart (e.g., corporation headquarters and subsidiaries), without the ISP being aware (or having to manage) those flows, as shown in Figure 3, where two different locations are connected through a tunnel traversing the Internet or another network.

Saldana, et al.

Expires June 16, 2016

[Page 9]



Some examples of these scenarios are:

- o The case of an enterprise with a number of distributed central offices, in which an appliance can be placed next to the access router, being able to optimize traffic flows with a shared origin and destination. Thus, a number of remote desktop sessions to the same server can be optimized, or a number of VoIP calls between two offices will also require less bandwidth and fewer packets per second. In many cases, a tunnel is already included for security reasons, so the additional overhead of TCM is lower.
- o An Internet cafe, which is suitable of having many users of the same application (e.g., VoIP, online games) sharing the same access link. Internet cafes are very popular in countries with relatively low access speeds in households, where home computer penetration is usually low as well. In many of these countries, bandwidth can become a serious limitation for this kind of businesses, so TCM savings may become interesting for their viability.
- Alternative Networks [topology_CNs], [I-D.irtf-gaia-alternative-network-deployments] (typically deployed in rural areas and/or in developing countries), in which a number of people in the same geographical place share their connections in a cooperative way. The structure of these networks is not designed from the beginning, but they grow organically as new users join. As a result, a number of wireless hops are usually required in order to reach a router connected to the Internet.
- Satellite communication links that often manage the bandwidth by limiting the transmission rate, measured in packets per second (pps), to and from the satellite. Applications like VoIP that generate a large number of small packets can easily fill the maximum number of pps slots, limiting the throughput across such links. As an example, a G.729a voice call generates 50 pps at 20 ms packetization time. If the satellite transmission allows 1,500

Saldana, et al.

Expires June 16, 2016

[Page 10]

pps, the number of simultaneous voice calls is limited to 30. This results in poor utilization of the satellite link's bandwidth as well as places a low bound on the number of voice calls that can utilize the link simultaneously. TCM optimization of small packets into one packet for transmission will improve the efficiency.

- In a M2M/SCADA (Supervisory Control And Data Acquisition) context, 0 TCM optimization can be applied when a satellite link is used for collecting the data of a number of sensors. M2M terminals are normally equipped with sensing devices which can interface to proximity sensor networks through wireless connections. The terminal can send the collected sensing data using a satellite link connecting to a satellite gateway, which in turn will forward the M2M/SCADA data to the to the processing and control center through the Internet. The size of a typical M2M application transaction depends on the specific service and it may vary from a minimum of 20 bytes (e.g., tracking and metering in private security) to about 1,000 bytes (e.g., video-surveillance). In this context, TCM concepts can be also applied to allow a more efficient use of the available satellite link capacity, matching the requirements demanded by some M2M services. If the case of large sensor deployments is considered, where proximity sensor networks transmit data through different satellite terminals, the use of compression algorithms already available in current satellite systems to reduce the overhead introduced by UDP and IPv6 protocols is certainly desirable. In addition to this, tunneling and multiplexing functions available from TCM allows extending compression functionality throughout the rest the network, to eventually reach the processing and control centers.
- Desktop or application sharing where the traffic from the server to the client typically consists of the delta of screen updates. Also, the standard for remote desktop sharing emerging for WebRTC in the RTCWEB Working Group is: {something}/SCTP/UDP (Stream Control Transmission Protocol [SCTP]). In this scenario, SCTP/UDP can be used in other cases: chatting, file sharing and applications related to WebRTC peers. There can be hundreds of clients at a site talking to a server located at a datacenter over a WAN. Compressing, multiplexing and tunneling this traffic could save WAN bandwidth and potentially improve latency.
- 1.4.4. Mixed scenarios

Different combinations of the previous scenarios can be considered. Agreements between different companies can be established in order to save bandwidth and to reduce packets per second. As an example, Figure 4 shows a game provider that wants to TCM-optimize its

Saldana, et al.

Expires June 16, 2016

[Page 11]

connections by establishing associations between different TCM-IO/EOs placed near the game server and several TCM-IO/EOs placed in the networks of different ISPs (agreements between the game provider and each ISP will be necessary). In every ISP, the TCM-IO/EO would be placed in the most adequate point (actually several TCM-IO/EOs could exist per ISP) in order to aggregate enough number of users.

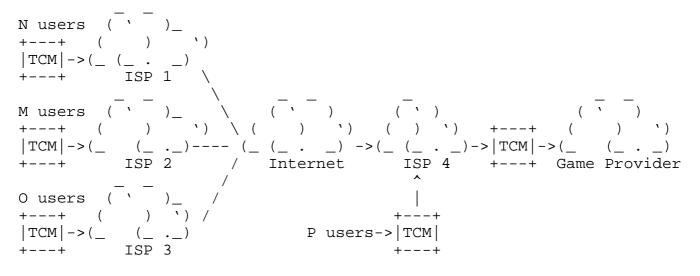


Figure 4

1.5. Potential beneficiaries of TCM optimization

In conclusion, a standard way to compress headers, multiplex a number of packets and send them together using a tunnel, can benefit various stakeholders:

- o network operators can compress traffic flows sharing a common
 network segment;
- o ISPs;
- o developers of VoIP systems can include this option in their solutions;
- o service providers, who can achieve bandwidth savings in their supporting infrastructures;
- o users of Alternative Networks, who may be able to save significant bandwidth amounts, and to reduce the number of packets per second in their networks.

Other fact that has to be taken into account is that the technique not only saves bandwidth but also reduces the number of packets per

Saldana, et al. Expires June 16, 2016

[Page 12]

second, which sometimes can be a bottleneck for a satellite link or even for a network router [Online].

1.6. Current Standard for VoIP

The current standard [TCRTP] defines a way to reduce bandwidth and pps of RTP traffic, by combining three different standard protocols:

- o Regarding compression, [ECRTP] is the selected option.
- o Multiplexing is accomplished using PPP Multiplexing [PPP-MUX]
- Tunneling is accomplished by using L2TP (Layer 2 Tunneling Protocol [L2TPv3]).

The three layers are combined as shown in the Figure 5:




Figure 5

1.7. Current Proposal

In contrast to the current standard [TCRTP], TCM allows other header compression protocols in addition to RTP/UDP, since services based on small packets also use by bare UDP, as shown in Figure 6:

Saldana, et al.

Expires June 16, 2016

[Page 13]

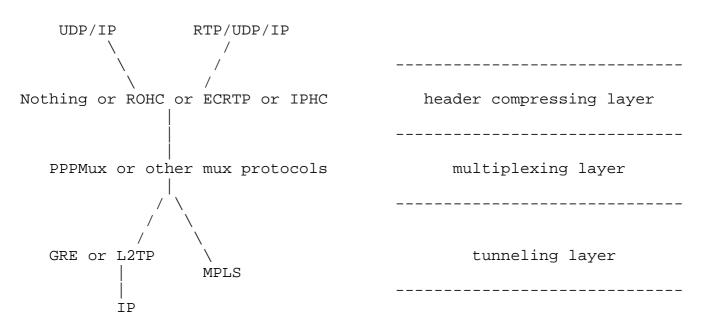


Figure 6

Each of the three layers is considered as independent of the other two, i.e., different combinations of protocols can be implemented according to the new proposal:

- Regarding compression, a number of options can be considered: as different standards are able to compress different headers ([cRTP], [ECRTP], [IPHC], [ROHC]). The one to be used can be selected depending on the protocols used by the traffic to compress and the concrete scenario (packet loss percentage, delay, etc.). It also exists the possibility of having a null header compression, in the case of wanting to avoid traffic compression, taking into account the need of storing a context for every flow and the problems of context desynchronization in certain scenarios. Although not shown in Figure 6, ESP (Encapsulating Security Payload [ESP]) headers can also be compressed.
- Multiplexing can be accomplished using PPP Multiplexing (PPPMux) [PPP-MUX]. However, PPPMux introduces an additional compelxity, since it requires the use of PPP, and a protocol for tunneling layer 2 frames. For this reason, other multiplexing protocols can also be considered, as the one proposed in [I-D.saldana-tsvwg-simplemux].
- Tunneling is accomplished by using L2TP (Layer 2 Tunneling Protocol [L2TPv3]) over IP, GRE (Generic Routing Encapsulation [GRE]) over IP, or MPLS (Multiprotocol Label Switching Architecture [MPLS]).

Saldana, et al.

Expires June 16, 2016

[Page 14]

It can be observed that TCRTP [TCRTP] is included as an option in TCM, combining [ECRTP], [PPP-MUX] and [L2TPv3], so backwards compatibility with TCRTP is provided. If a TCM optimizer implements ECRTP, PPPMux and L2TPv3, compatibility with RFC4170 MUST be granted.

If a single link is being optimized a tunnel is unnecessary. In that case, both optimizers MAY perform header compression between them. Multiplexing may still be useful, since it reduces packets per second, which is interesting in some environments (e.g., satellite). Another reason for that is the desire of reducing energy consumption. Although no tunnel is employed, this can still be considered as TCM optimization, so TCM signaling protocols will be employed here in order to negotiate the compression and multiplexing parameters to be employed.

Payload compression schemes may also be used, but they are not the aim of this document.

2. Protocol Operation

This section describes how to combine protocols belonging to trhee layers (compressing, multiplexing, and tunneling), in order to save bandwidth for the considered flows.

2.1. Models of implementation

TCM can be implemented in different ways. The most straightforward is to implement it in the devices terminating the flows (these devices can be e.g., voice gateways, or proxies grouping a number of flows):

[ending device]---[ending device] TCM over IP

Figure 7

Another way TCM can be implemented is with an external optimizer. This device can be placed at strategic places in the network and can dynamically create and destroy TCM sessions without the participation of the endpoints that generate the flows (Figure 8).

Saldana, et al.

Expires June 16, 2016

[Page 15]

[ending device]\\ \[ending device]----[optimizer]-----[ending device] [ending device]/ [ending device]/ Native IP TCM over IP Native IP



A number of already compressed flows can also be merged in a tunnel using an optimizer in order to increase the number of flows in a tunnel (Figure 9):

[ending device]\ /[ending device] \ [ending device]----[optimizer]-----[ending device] / [ending device]/ [ending device]/ Compressed TCM over IP Compressed

Figure 9

2.2. Choice of the compressing protocol

There are different protocols that can be used for compressing IP flows:

- IPHC (IP Header Compression [IPHC]) permits the compression of UDP/IP and ESP/IP headers. It has a low implementation complexity. On the other hand, the resynchronization of the context can be slow over long RTT links. It should be used in scenarios presenting very low packet loss percentage.
- o cRTP (compressed RTP [cRTP]) works the same way as IPHC, but is also able to compress RTP headers. The link layer transport is not specified, but typically PPP is used. For cRTP to compress headers, it must be implemented on each PPP link. A lot of context is required to successfully run cRTP, and memory and processing requirements are high, especially if multiple hops must implement cRTP to save bandwidth on each of the hops. At higher line rates, cRTP's processor consumption becomes prohibitively expensive. cRTP is not suitable over long-delay WAN links commonly used when tunneling, as proposed by this document. To avoid the per-hop expense of cRTP, a simplistic solution is to use cRTP with

Saldana, et al.

Expires June 16, 2016

[Page 16]

L2TP to achieve end-to-end cRTP. However, cRTP is only suitable for links with low delay and low loss. Thus, if multiple router hops are involved, cRTP's expectation of low delay and low loss can no longer be met. Furthermore, packets can arrive out of order.

- o ECRTP (Enhanced Compressed RTP [ECRTP]) is an extension of cRTP [cRTP] that provides tolerance to packet loss and packet reordering between compressor and decompressor. Thus, ECRTP should be used instead of cRTP when possible (e.g., the two TCM optimizers implementing ECRTP).
- ROHC (RObust Header Compression [ROHC]) is able to compress UDP/ IP, ESP/IP and RTP/UDP/IP headers. It is a robust scheme developed for header compression over links with high bit error rate, such as wireless ones. It incorporates mechanisms for quick resynchronization of the context. It includes an improved encoding scheme for compressing the header fields that change dynamically. Its main drawback is that it requires significantly more processing and memory resources than the ones necessary for IPHC or ECRTP.

The present document does not determine which of the existing protocols has to be used for the compressing layer. The decision will depend on the scenarioand the service being optimized. It will also be determined by the packet loss probability, RTT, jitter, and the availability of memory and processing resources. The standard is also suitable to include other compressing schemes that may be further developed.

2.2.1. Context Synchronization in ECRTP

When the compressor receives an RTP packet that has an unpredicted change in the RTP header, the compressor should send a COMPRESSED_UDP packet (described in [ECRTP]) to synchronize the ECRTP decompressor state. The COMPRESSED_UDP packet updates the RTP context in the decompressor.

To ensure delivery of updates of context variables, COMPRESSED_UDP packets should be delivered using the robust operation described in [ECRTP].

Because the "twice" algorithm described in [ECRTP] relies on UDP checksums, the IP stack on the RTP transmitter should transmit UDP checksums. If UDP checksums are not used, the ECRTP compressor should use the cRTP Header checksum described in [ECRTP].

Saldana, et al.

Expires June 16, 2016

2.2.2. Context Synchronization in ROHC

ROHC [ROHC] includes a more complex mechanism in order to maintain context synchronization. It has different operation modes and defines compressor states which change depending on link behavior.

2.3. Multiplexing

Header compressing algorithms require a layer two protocol that allows identifying different protocols. PPP [PPP] is suited for this, although other multiplexing protocols can also be used for this layer of TCM. For example, Simplemux [I-D.saldana-tsvwg-simplemux] can be employed as a light multiplexing protocol which is able to carry packets belonging to different protocols.

When header compression is used inside a tunnel, it reduces the size of the headers of the IP packets carried in the tunnel. However, the tunnel itself has overhead due to its IP header and the tunnel header (the information necessary to identify the tunneled payload).

By multiplexing a number of small payloads in a single tunneled packet, reasonable bandwidth efficiency can be achieved, since the tunnel overhead is shared by multiple packets belonging to the flows active between the source and destination of an L2TP tunnel. The packet size of the flows has to be small in order to permit good bandwidth savings.

If the source and destination of the tunnel are the same as the source and destination of the compressing protocol sessions, then the source and destination must have multiple active small-packet flows to get any benefit from multiplexing.

Because of this, TCM is mostly useful for applications where many small-packet flows run between a pair of hosts. The number of simultaneous sessions required to reduce the header overhead to the desired level depends on the average payload size, and also on the size of the tunnel header. A smaller tunnel header will result in fewer simultaneous sessions being required to produce adequate bandwidth efficiencies.

When multiplexing, a limit in the packet size has to be established in order to avoid problems related to MTU. This document does not establish any rule about this, but it is strongly recommended that some method as Packetization Layer Path MTU Discovery is used before multiplexing packets[RFC4821].

Saldana, et al.

Expires June 16, 2016

2.4. Tunneling

Different tunneling schemes can be used for sending end to end the compressed payloads.

2.4.1. Tunneling schemes over IP: L2TP and GRE

L2TP tunnels should be used to tunnel the compressed payloads end to end. L2TP includes methods for tunneling messages used in PPP session establishment, such as NCP (Network Control Protocol). This allows [IPCP-HC] to negotiate ECRTP compression/decompression parameters.

Other tunneling schemes, such as GRE [GRE] may also be used to implement the tunneling layer of TCM.

2.4.2. MPLS tunneling

In some scenarios, mainly in operator's core networks, the use of MPLS is widely deployed as data transport method. The adoption of MPLS as tunneling layer in this proposal intends to natively adapt TCM to those transport networks.

In the same way that layer 3 tunnels, MPLS paths, identified by MPLS labels, established between Label Edge Routers (LSRs), could be used to transport the compressed payloads within an MPLS network. This way, multiplexing layer must be placed over MPLS layer. Note that, in this case, layer 3 tunnel headers do not have to be used, with the consequent data efficiency improvement.

2.5. Encapsulation Formats

The packet format for a packet compressed is:

| ++ | ++ |
|-----------------|------|
| Compr Header | Data |
| ++ | ++ |

Figure 10

The packet format of a multiplexed PPP packet as defined by [PPP-MUX] is:

Saldana, et al.

Expires June 16, 2016

[Page 19]

| + | + + | ++ | + | + | + • | + | + | + | + + |
|-------|-----|--------|--------|-------|-----|-----|--------|--------|-------|
| Mux | P L | | | | | P L | | | |
| PPP | F X | Lenl | PPP | | | FX | LenN | PPP | |
| Prot. | FT | | Prot. | Info1 | ~ | FT | | Prot. | InfoN |
| Field | | | Field1 | | | | | FieldN | |
| (1) | 1-2 | octets | (0-2) | | | 1-2 | octets | (0-2) | |
| + | + | | + | + | + - | + | | + | + + |

Figure 11

The combined format used for TCM with a single payload is all of the above packets concatenated. Here is an example with one payload, using L2TP or GRE tunneling:

| + | ++ | | ++ | | | ++ | |
|----------------|----------------|-------|------------|--------|--------|------|--|
| IP | Tunnel | Mux | P L | | | | |
| header | header | PPP | FXLen1 | PPP | Compr | i i | |
| (20) | | Proto | F T | Proto | header | Data | |
| | | Field | + | Field1 | | | |
| | | (1) | 1-2 octets | (0-2) | | | |
| + | ++ | | ++ | 4 | | ++ | |
| | <> IP payload> | | | | | | |
| < Mux payload> | | | | | | | |

Figure 12

If the tunneling technology is MPLS, then the scheme would be:

| MPLS header | Proto Field | P L F X Len1 F T + 1-2 octets | PPP Proto Field1 (0-2) | Compr header | Data | | |
|----------------------|----------------|---|---------------------------------|-----------------|------|--|--|
| -++++++++ | | | | | | | |

Figure 13

If the tunnel contains multiplexed traffic, multiple "PPPMux payload"s are transmitted in one IP packet.

3. Contributing Authors

Saldana, et al.

Expires June 16, 2016

[Page 20]

Gonzalo Camarillo Ericsson Advanced Signalling Research Lab. FIN-02420 Jorvas Finland Email: Gonzalo.Camarillo@ericsson.com Michael A. Ramalho Cisco Systems, Inc. 6310 Watercrest Way, Unit 203 Lakewood Ranch, FL 34202 USA Phone: +1.732.832.9723 Email: mramalho@cisco.com Jose Ruiz Mas University of Zaragoza Dpt. IEC Ada Byron Building 50018 Zaragoza Spain Phone: +34 976762158 Email: jruiz@unizar.es Diego Lopez Garcia Telefonica I+D Ramon de la cruz 84 28006 Madrid Spain Phone: +34 913129041 Email: diego@tid.es David Florez Rodriguez Telefonica I+D Ramon de la cruz 84 28006 Madrid Spain Phone: +34 91312884 Email: dflorez@tid.es

Saldana, et al.

Expires June 16, 2016

TCM

[Page 21]

Manuel Nunez Sanz Telefonica I+D Ramon de la cruz 84 28006 Madrid Spain Phone: +34 913128821 Email: mns@tid.es Juan Antonio Castell Lucia Telefonica I+D Ramon de la cruz 84 28006 Madrid Spain Phone: +34 913129157 Email: jacl@tid.es Mirko Suznjevic University of Zagreb Faculty of Electrical Engineering and Computing, Unska 3 10000 Zagreb Croatia Phone: +385 1 6129 755 Email: mirko.suznjevic@fer.hr

4. Acknowledgements

Jose Saldana, Julian Fernandez Navajas and Jose Ruiz Mas were funded by the EU H2020 Wi-5 project (Grant Agreement no: 644262).

5. IANA Considerations

This memo includes no request to IANA.

6. Security Considerations

The most straightforward option for securing a number of non-secured flows sharing a path is by the use of IPsec [IPsec], when TCM using an IP tunnel is employed. Instead of adding a security header to the packets of each native flow, and then compressing and multiplexing them, a single IPsec tunnel can be used in order to secure all the flows together, thus achieving a higher efficiency. This use of IPsec protects the packets only within the transport network between tunnel ingress and egress and therefore does not provide end-to-end authentication or encryption.

Saldana, et al.

Expires June 16, 2016

[Page 22]

When a number of already secured flows including ESP [ESP] headers are optimized by means of TCM, and the addition of further security is not necessary, their ESP/IP headers can still be compressed using suitable algorithms [RFC5225], in order to improve the efficiency. This header compression does not change the end-to-end security model.

The resilience of TCM to denial of service, and the use of TCM to deny service to other parts of the network infrastructure, is for future study.

- 7. References
- 7.1. Normative References
 - [cRTP] Casner, S. and V. Jacobson, "Compressing IP/UDP/RTP Headers for Low-Speed Serial Links", RFC 2508, 1999.
 - [ECRTP] Koren, T., Casner, S., Geevarghese, J., Thompson, B., and P. Ruddy, "Enhanced Compressed RTP (CRTP) for Links with High Delay, Packet Loss and Reordering", RFC 3545, 2003.
 - [ESP] Kent, S., "IP Encapsulating Security Payload", RFC 4303, 2005.
 - [GRE] Farinacci, D., Li, T., Hanks, S., Meyer, D., and P. Traina, "Generic Routing Encapsulation (GRE)", RFC 2784, 2000.
 - [H.323] International Telecommunication Union, "Recommendation H.323", Packet based multimedia communication systems H.323, July 2003.

[I-D.irtf-gaia-alternative-network-deployments] Saldana, J., Arcia-Moret, A., Braem, B., Pietrosemoli, E., Sathiaseelan, A., and M. Zennaro, "Alternative Network Deployments. Taxonomy, characterization, technologies and architectures", draft-irtf-gaia-alternative-networkdeployments-02 (work in progress), November 2015.

- [IPCP-HC] Engan, M., Casner, S., Bormann, C., and T. Koren, "IP Header Compression over PPP", RFC 3544, 2003.
- [IPHC] Degermark, M., Nordgren, B., and S. Pink, "IP Header Compression", RFC 2580, 1999.
- [IPsec] Kent, S. and K. Seo, "Security Architecture for the Internet Protocol", RFC 4301, December 2005.

Saldana, et al. Expires June 16, 2016 [Page 23]

TCM

- [L2TPv3] Lau, J., Townsley, M., and I. Goyret, "Layer Two Tunneling Protocol - Version 3 (L2TPv3)", RFC 3931, 2005.
- [MPLS] Rosen, E., Viswanathan, A., and R. Callon, "Multiprotocol Label Switching Architecture", RFC 3031, January 2001.
- [PPP] Simpson, W., "The Point-to-Point Protocol (PPP)", RFC 1661, 1994.
- [PPP-MUX] Pazhyannur, R., Ali, I., and C. Fox, "PPP Multiplexing", RFC 3153, 2001.
- [RFC2119] Bradner, S., "Key words for use in RFCs to Indicate Requirement Levels", BCP 14, RFC 2119, DOI 10.17487/RFC2119, March 1997, <http://www.rfc-editor.org/info/rfc2119>.
- [RFC4821] Mathis, M. and J. Heffner, "Packetization Layer Path MTU Discovery", RFC 4821, March 2007.
- [RFC5225] Pelletier, G. and K. Sandlund, "RObust Header Compression Version 2 (ROHCv2): Profiles for RTP, UDP, IP, ESP and UDP-Lite", RFC 5225, April 2008.
- [RFC7252] Shelby, Z., Hartke, K., and C. Bormann, "The Constrained Application Protocol (CoAP)", RFC 7252, DOI 10.17487/RFC7252, June 2014, <http://www.rfc-editor.org/info/rfc7252>.
- [ROHC] Sandlund, K., Pelletier, G., and L-E. Jonsson, "The RObust Header Compression (ROHC) Framework", RFC 5795, 2010.
- [RTP] Schulzrinne, H., Casner, S., Frederick, R., and V. Jacobson, "RTP: A Transport Protocol for Real-Time Applications", RFC 3550, 2003.
- [SCTP] Stewart, Ed., R., "Stream Control Transmission Protocol", RFC 4960, 2007.
- [SIP] Rosenberg, J., Schulzrinne, H., Camarillo, G., and et. al., "SIP: Session Initiation Protocol", RFC 3261, 2005.
- [TCRTP] Thomson, B., Koren, T., and D. Wing, "Tunneling Multiplexed Compressed RTP (TCRTP)", RFC 4170, 2005.

Saldana, et al. Ex

Expires June 16, 2016

[Page 24]

7.2. Informative References

[Efficiency]

Bolla, R., Bruschi, R., Davoli, F., and F. Cucchietti, "Energy Efficiency in the Future Internet: A Survey of Existing Approaches and Trends in Energy-Aware Fixed Network Infrastructures", IEEE Communications Surveys and Tutorials vol.13, no.2, pp.223,244, 2011.

[First-person]

Ratti, S., Hariri, B., and S. Shirmohammadi, "A Survey of First-Person Shooter Gaming Traffic on the Internet", IEEE Internet Computing vol 14, no. 5, pp. 60-69, 2010.

- [FPS_opt] Saldana, J., Fernandez-Navajas, J., Ruiz-Mas, J., Aznar, J., Viruete, E., and L. Casadesus, "First Person Shooters: Can a Smarter Network Save Bandwidth without Annoying the Players?", IEEE Communications Magazine vol. 49, no.11, pp. 190-198, 2011.
- [Gamers] Oliveira, M. and T. Henderson, "What online gamers really think of the Internet?", NetGames '03 Proceedings of the 2nd workshop on Network and system support for games, ACM New York, NY, USA Pages 185-193, 2003.
- [I-D.saldana-tsvwg-simplemux] Saldana, J., "Simplemux. A generic multiplexing protocol", draft-saldana-tsvwg-simplemux-02 (work in progress), January 2015.
- [I-D.suznjevic-dispatch-delay-limits] Suznjevic, M. and J. Saldana, "Delay Limits for Real-Time Services", draft-suznjevic-dispatch-delay-limits-00 (work in progress), December 2015.
- [Online] Feng, WC., Chang, F., Feng, W., and J. Walpole, "A traffic characterization of popular on-line games", IEEE/ACM Transactions on Networking 13.3 Pages 488-500, 2005.
- [Power] Chabarek, J., Sommers, J., Barford, P., Estan, C., Tsiang, D., and S. Wright, "Power Awareness in Network Design and Routing", INFOCOM 2008. The 27th Conference on Computer Communications. IEEE pp.457,465, 2008.

Saldana, et al.

Expires June 16, 2016

[Simplemux_CIT]

Saldana, J., Forcen, I., Fernandez-Navajas, J., and J. Ruiz-Mas, "Improving Network Efficiency with Simplemux", IEEE CIT 2015, International Conference on Computer and Information Technology, pp. 446-453, 26-28 October 2015, Liverpool, UK, 2015.

[topology_CNs]

Vega, D., Cerda-Alabern, L., Navarro, L., and R. Meseguer, "Topology patterns of a community network: Guifi. net.", Proceedings Wireless and Mobile Computing, Networking and Communications (WiMob), 2012 IEEE 8th International Conference on (pp. 612-619) , 2012.

[VoIP_opt]

Saldana, J., Fernandez-Navajas, J., Ruiz-Mas, J., Murillo, J., Viruete, E., and J. Aznar, "Evaluating the Influence of Multiplexing Schemes and Buffer Implementation on Perceived VoIP Conversation Quality", Computer Networks (Elsevier) Volume 6, Issue 11, pp 2920 - 2939. Nov. 30, 2012.

Authors' Addresses

Jose Saldana University of Zaragoza Dpt. IEC Ada Byron Building Zaragoza 50018 Spain

Phone: +34 976 762 698 Email: jsaldana@unizar.es

Dan Wing Cisco Systems 771 Alder Drive San Jose, CA 95035 US

Phone: +44 7889 488 335 Email: dwing@cisco.com

Saldana, et al.

Expires June 16, 2016

TCM

Julian Fernandez Navajas University of Zaragoza Dpt. IEC Ada Byron Building Zaragoza 50018 Spain

Phone: +34 976 761 963 Email: navajas@unizar.es

Muthu Arul Mozhi Perumal Ericsson Ferns Icon Doddanekundi, Mahadevapura Bangalore, Karnataka 560037 India

Email: muthu.arul@gmail.com

Fernando Pascual Blanco Telefonica I+D Ramon de la Cruz 84 Madrid 28006 Spain

Phone: +34 913128779 Email: fpb@tid.es

Saldana, et al.