NETEXT Internet-Draft Intended status: Standards Track Expires: July 26, 2010 H. Chan F. Xia J. Xiang H. Ahmed Huawei Technologies January 22, 2010

Distributed Local Mobility Anchors draft-chan-netext-distributed-lma-02

Abstract

This draft proposes a distributed local mobility anchors architecture. It splits the functions of a local mobility anchor into different logical functions: (1) allocation of home network prefixes or home addresses to mobile nodes, (2) location management (LM) which includes managing the IP addresses and locations of the mobile nodes, and (3) mobility routing (MR) which includes intercepting and forwarding packets. The distributed local mobility anchors architecture consists of home local mobility anchors (H-LMA) at the registered networks and visited local mobility anchors (V-LMA) at the visited networks. The V-LMA provides mobility routing function to avoid triangle routing problem in Proxy mobile IP, whereas the H-LMA keeps the location management function. The needed location information of a mobile node is acquired by a V-LMA from the H-LMA only when a packet is first sent to the mobile node via the V-LMA and are then cached at the V-LMA to enable optimized mobility routing for packets subsequently sent to the mobile node.

Status of this Memo

This Internet-Draft is submitted to IETF in full conformance with the provisions of BCP 78 and BCP 79.

Internet-Drafts are working documents of the Internet Engineering Task Force (IETF), its areas, and its working groups. Note that other groups may also distribute working documents as Internet-Drafts.

Internet-Drafts are draft documents valid for a maximum of six months and may be updated, replaced, or obsoleted by other documents at any time. It is inappropriate to use Internet-Drafts as reference material or to cite them other than as "work in progress."

The list of current Internet-Drafts can be accessed at http://www.ietf.org/ietf/lid-abstracts.txt.

Chan, et al. Expires July 26, 2010 [Page 1]

The list of Internet-Draft Shadow Directories can be accessed at http://www.ietf.org/shadow.html.

This Internet-Draft will expire on July 26, 2010.

Copyright Notice

Copyright (c) 2010 IETF Trust and the persons identified as the document authors. All rights reserved.

This document is subject to BCP 78 and the IETF Trust's Legal Provisions Relating to IETF Documents (http://trustee.ietf.org/license-info) in effect on the date of publication of this document. Please review these documents carefully, as they describe your rights and restrictions with respect to this document. Code Components extracted from this document must include Simplified BSD License text as described in Section 4.e of the Trust Legal Provisions and are provided without warranty as described in the BSD License.

Chan, et al. Expires July 26, 2010

[Page 2]

Internet-Draft Distributed LMA January 2010

Table of Contents

	roduction
	ivation
2.1.	
	anchor
2.2.	Originating local mobility anchor and destination
	local mobility anchor
2.3.	Home local mobility anchor versus visited local
	mobility anchor
3. Ter	minology
	erall mechanism
4.1.	Registration
4.2.	Anycast
4.3.	Visited Network
4.4.	Mobility routing
5. Pac	2. ket flow
5.1.	Sending packets to mobile node
5.2.	Changing MAG without changing V-LMA
5.3.	Changing LMA
5.4.	Sending packets from mobile node
0.1.	formance
6.1.	Round trip time
6.2.	-
6.3.	Location update signaling overhead
6.4.	Simultaneous moving problem
	cerworking with legacy LMAs
7.1.	
7.2.	
1.2.	domain \ldots \ldots \ldots \ldots \ldots \ldots \ldots \ldots 19
7.3.	
7.3.	
7.4.	distributed-LMA domain
о та л	
	IA Considerations
	curity Considerations
10. Rei	erences
	Normative References
	Informative References
Authors	3' Addresses

Chan, et al. Expires July 26, 2010 [Page 3]

Internet-Draft

Distributed LMA

1. Introduction

Proxy mobile IP [RFC5213] as well as mobile IP [RFC3775] support mobility by using a home address for session and a care-of address for routing but has the problem of triangle routing when a mobile node is far from its home agent while being much closer to its correspondent node.

Unneccessarily long routes may be avoided by having multiple home agents in different geographic locations [GHAHA]. These home agents announce the same IP prefixes using anycast. The traffic originating from the mobile node will then be served by the nearest home agent, and the traffic sent from a correspondent node to the mobile node will be intercepted by the home agent nearest to the correspondent node. Therefore both traffic will use the home agent nearest to where the traffic originates, so that triangle routing is avoided. These home agents may possess identical information about the mobile nodes [MHA]. Yet the synchronization of all the home agents will then be a challenge [SMGI]. In addition, the design needs to scale in deployment. Yet the amount of signaling traffic needed in synchronizing the home agents may become excessive when the number of mobile nodes and the number of home agents both increase.

This draft proposes to decouple the logical functions of a local mobility anchor into that of home address allocation, location management, and mobility routing. The mobility routing function may be present in many geographical locations. However, the home address allocation function and the internetwork location management function may be kept only at the network where the mobile node is registered. The individual location management information for a specific mobile node may be acquired whenever needed. Home local mobility anchor and visited local mobility anchor to a mobile node are then defined in terms of these logical mobility functions, each of which may be implemented in one or multiple instances. These two mobility logical functions do not need to physically co-locate leaving flexibility for the implementation to place them at their most appropriate locations.

The concept of proxy home agent and primary home agent has been introduced in [GHAHA], where a proxy home agent closest to a mobile node away from its home agent may perform binding update with the primary home agent on behalf of the mobile node, and also intercept and tunnel messages for the mobile node. This draft extends this work, applies distributed local mobility anchors to proxy mobile IP, and describes mobility routing and its expected performance.

This draft is written using the definitions of Proxy mobile IP, but the proposal works equally well for mobile IP.

Chan, et al. Expires July 26, 2010

[Page 4]

Distributed LMA

2. Motivation

2.1. Splitting the logical functions of a local mobility anchor

A local mobility anchor, being a home agent, needs to perform the following logical functions: (1) home network prefix or home address allocation function: allocating home network prefix or home address HoA to a mobile node that registers with the network; (2) internetwork location management (LM) function: managing and keeping track of the internetwork location of the mobile node, which include a mapping of the HoA to the mobility anchoring point that the mobile node is anchored to; and (3) mobility routing (MR) function: intercepting packets to/from the home address of a mobile node and forwarding the packets, based on the internetwork location information, either to the destination or to some other network element that knows how to forward to the destination.

When these logical functions are all bundled into one single entity known as the local mobility anchor LMA, having LMA in only one network results in triangle routing problem as shown in Figure 1.

^	^		^	^		^	^		^	^		^	^		^	^		^	^		^	^		^	^	
			LM																							
			1111																							
v	v		v	v		v	v		v	v		v	v		v	v		v	v		v	v		v	v	
															MI	1					CN	1				

Figure 1. Configuration showing the triangle trouting problem with MN and CN in networks which may be close to each other but are far from the local mobility anchor (LMA).

The other extreme is to duplicate the LMAs in many networks (Figure 2) to solve triangle routing problem. Yet the location management information will need to be pushed to all these LMAs.

Chan, et al.

Expires July 26, 2010

[Page 5]

Internet-Draft

Distributed LMA

~ ~	~ ~ ~	~ ~ ~ ~	* * * *	* * * * * *
()	() () () () () () () ()
(LMA)	(LMA) (I	LMA) (LMA) (LMA) (LMA) (LMA) (LMA) (LMA)
()	() () () () () () () ()
v v	vv v	vv vv	vv vv	vv vv vv
			MN	CN

Figure 2. Configuration showing the replication of LMAs in multiple networks.

This draft proposes to decouple the logical functions of the local mobility anchor. These logical functions do not need to physically co-locate. Therefore, each may be located in its most appropriate place. One may then examine which functions should be present in many geographic locations and which functions do not.

As illustrated in Figure 3, having mobility routing (MR) function available in multiple geographic locations will solve the triangle routing problem. It is also evident that the home network, which accepts the registration of the mobile node, is responsible for the HoA allocation function. This network may also manage the internetwork location information. Yet pushing the location management (LM) information to the home agents in different networks may be an overkill, especially when the mobile node does not always actually communicate with CNs in all the other networks. Data coherency may be managed using different methods. For example, a distributed database may employ different servers to manage different data. The data in each server is not pushed to all the other servers but the database system only needs to know which data resides in which server. Here, keeping the location management function at the home network will eliminate the need to synchronize the location management information in a timely and scalable manner.

	^ ^			^ ^			~ ^			^ ^			^ ^			^ ^			^ ^			^ ^			~ ^	
()	()	()	()	()	()	()	()	()
()	(LM)	()	()	()	()	()	()	()
(MR)																								
()	()	()	()	()	()	()	()	()
	v v			v v			v v			v v			v v			v v			v v			v v			v v	
																MN						CN				

Figure 3. Configuration showing mobility routing (MR) function available in many networks, whereas the dynamic internetwork location management (LM) function resides in one network only.

Chan, et al.

Expires July 26, 2010

[Page 6]

2.2. Originating local mobility anchor and destination local mobility anchor

The LMA to which the MN is anchored to is the destination LMA (D-LMA) (Figure 4). It is capable of delivering incoming packets to the MN.

When a CN sends a packet to MN, the LMA closest to that CN needs to intercept the packet to avoid triangle routing. This LMA is the originating LMA (O-LMA) that needs to provide mobility routing function for this packet so that the packet may be routed through the internetworks to reach D-LMA.

() () () () () () () () () ()		~ ^			~ ^			~ ~			~ ~			~ ~			~ ^			~ ~			~ ~			~ ~	
MN CN	((((MR)))	(((LM MR)))	(((MR)))	(((MR)))	(((MR))	(((MR V V)-LM2)))	((MR)))	(((MR V V)	(((MR)))

Figure 4. Configuration showing O-LMA and D-LMA for a packet sent from CN to MN.

2.3. Home local mobility anchor versus visited local mobility anchor

This draft defines home local mobility anchor and visited local mobility anchor as logical functions.

The home local mobility anchor (H-LMA) of a mobile node consists of the logical mobility functions of home-address allocation, location management, and mobility routing, which are provided by the network to which the mobile node is registered. The visited local mobility anchor (V-LMA) is the logical mobility function provided by a visited network. We use the term visited local mobility anchor irrespective of whether the mobile node actually visits that network or not. To the mobile node, V-LMA provides mobility routing function only.

Although the H-LMA performs all the logical mobility functions for a mobile node registered to that network, these logical functions are considered separate and do not need to co-locate. Therefore the local mobility anchor does not need to be one single physical entity. It is possible to have one or multiple physical entities to provide the location management function and one or multiple physical

Chan, et al. Expires July 26, 2010

[Page 7]

entities to provide mobility routing function. In addition, these different entities do not need to be in one-to-one relationship.

To perform HoA allocation, each H-LMA may use its own block of IP prefixes to allocate IP addresses to the MNs registering to its network. The IP prefixes of all the H-LMAs form a super set of IP prefixes. All the H-LMAs and V-LMAs advertise this same super set of IP prefixes using anycast. Then, no matter where a mobile node is located, the anycast and the routing algorithm will enable the nearest LMA to serve the mobile node.

To perform dynamic internetwork location management function when the MN is in a visited network, H-LMA must know which V-LMA the MN is anhored to. The H-LMAs in different networks provide a distributed database of such records for all the MNs anchored to these networks.

The LMA, to which the MN is anchored, delivers incoming packets to the MN; it is the D-LMA for incoming packets. When the MN is in its home network, it is anchored to H-LMA using an HoA address belonging to the H-LMA. When the MN is in a visited network, it is anchored in that network to the nearest V-LMA, and MAG does the MIP signaling on behalf of the MN.

No matter where a correspondent node (CN) is located, any packet sent from the CN to the HoA is intercepted by the nearest LMA. This LMA is the O-LMA. The O-LMA will need to obtain the location information of the MN from the H-LMA in order to route the packets to the D-LMA. Because the HoA of the MN belongs to the IP prefix of its home network, the mapping of the HoA to the H-LMA does not change often and can therefore be known to all V-LMAs. The mobility routing function in the V-LMA before route optimization is simply to forward a packet from the CN to the H-LMA of the MN, and the H-LMA has the dynamic location information about the MN to complete the mobility routing. After route optimization the packets will need to be forwarded directly from the O-LMA to the D-LMA.

3. Terminology

All the general mobility-related terms and their acronymns used in this document are to be interpreted as defined in the Mobile IPv6 base specification [RFC3775] and in the Proxy mobile IPv6 specification [RFC5213]. These terms include mobile node (MN), correspondent node (CN), home agent (HA), local mobility anchor (LMA), and mobile access gateway (MAG).

In addition, this draft introduces the following terms.

Chan, et al. Expires July 26, 2010

[Page 8]

- Mobility routing (MR) is the logical function to intercept and forward packets to/from a mobile node.
- Home address allocation is the logical function to allocate home address to a mobile node.
- Location management (LM) is the logical function to manage the location of a mobile node, which is in terms of the mapping between the HoA and the internetwork location infromation of the mobile node. There are two different mappings to the internetwork location for a mobile node. The mapping to the H-LMA to which the mobile node is registered is usually a static information. The mapping to the local mobility anchor which is serving the mobile node will change when the mobile node changes it mobility anchoring point; H-LMA needs to know about this mapping.
- Home local mobility anchor (H-LMA) to a mobile node is the full set of logical functions of a local mobility anchor to the mobile node. It allocates the home address (HoA) to the mobile node, manages the location of the mobile node, intercepts packets to/ from the mobile node, and forwards these packets. Each mobile node is registered in its home network to a H-LMA, which can download the profile of the mobile node from a home AAA server. If the mobile node is anchored to a visited local mobility anchor (V-LMA), the H-LMA will manage the mapping between the HoA and the V-LMA that the mobile node is currently anchored to. The different logical functions do not need to co-locate, and each of these logical functions may be implemented in one or multiple instances.
- Visited local mobility anchor (V-LMA) to a mobile node is a subset of the full logical functions of a local mobility anchor towards the mobile node. It intercepts packets to/from the mobile node and forwards packets using the location management information it acquires from the home local mobility anchor of the mobile node. If the mobile node is anchored to the V-LMA, the V-LMA will inform the H-LMA of the mobile node and may manage the mapping between the HoA and the proxy-CoA of the mobile node.
- Originating local mobility anchor (O-LMA) is the first local mobility anchor that intercepts a packet destined to a mobile node.
- Destination local mobility anchor (D-LMA) of a mobile node is the local mobility anchor to which the mobile node is currently anchored. It knows where to deliver packets to reach the mobile node.

Chan, et al. Expires July 26, 2010

[Page 9]

Distributed-LMA domain is a domain consisting of networks supporting distributed LMA mechanism. Security association can be set up between the LMA's, and the IP prefixes in each LMA is anycasted by the rest of the LMA's in the same domain.

4. Overall mechanism

The architecture of the distributed LMA is shown in Figure 5.

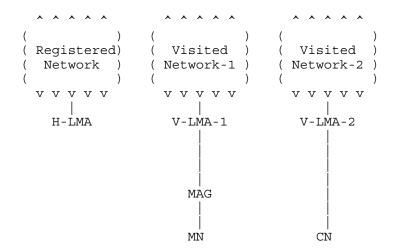


Figure 5. Configuration with MN registered to H-LMA in the home network, anchored to the V-LMA (V-LMA-1) in visited network-1, and communicating with CN served by the V-LMA (V-LMA-2) in visited network-2.

4.1. Registration

A mobile node MN will register with a H-LMA in its home network.

The H-LMA can download the profile of the MN from the home AAA server.

The H-LMA allocates to the MN a home address HoA belonging to a block of prefixes managed by the H-LMA.

The H-LMA performs mobility routing function for the MN within this home network.

The H-LMA also performs location management for the MN. If the MN has moved to another network and is anchored to a V-LMA of a visited

Chan, et al. Expires July 26, 2010 [Page 10]

network, the V-LMA needs to update the H-LMN of the new location of the MN, i.e., the new V-LMA the MN is anchored to.

4.2. Anycast

An example of using anycast for HoA prefixes is shown in Figure 6.

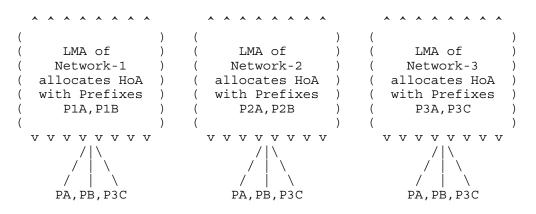


Figure 6. Example of Anycast of HoA Prefixes. The LMA in each network broadcasts the superset of prefixes PA, PB, P3C. Here the PA is the aggregate of P1A, P2A, and P3A; while PB is the aggregate of P1B and P2B

Each LMA in its network owns a set of IP prefixes which it uses to allocate home network prefixes or HoAs to the MNs registered to that network.

The HoA prefixes of all the LMAs form a superset of HoA prefixes. Some prefixes in this superset may be aggregatable, but it is also possible that some may not be aggregatable.

Each LMA advertises the superset of HoA prefixes. An IP packet sent to any HoA will therefore be intercepted by the LMA nearest to the sender.

4.3. Visited Network

An MN that has registered with a H-LMA may move to a network other than the home network.

As the MN leaves its home network and enters a visited network, it still receives the prefix advertisement of its HoA from the LMA that uses anycast to advertise the superset of HoA prefixes in the visited network.

Chan, et al.	Expires July 26,	2010	[Page 11]
--------------	------------------	------	-----------

A MAG sends binding update to the LMA on behalf of the MN using the HoA of the MN and its proxy CoA.

To ensure robustness, the LMA looks up which H-LMA the MN has registered to, based on the HoA prefix of the MN. It checks with that H-LMA for uniqueness of that HoA address to complete the binding update. If the H-LMA has determined that the HoA is not unique, V-LMA will need to send a registration request to the H-LMA to obtain a valid HoA for the MN.

The visited LMA (V-LMA) in this visited network has become the new mobility anchoring point of MN.

The V-LMA performs mobility routing function for the MN.

The V-LMA informs the H-LMA that it is the current mobility anchoring point for the MN.

After the MN has anchored to a V-LMA (V-LMA-1) in a visited network, it may leave this visited network and move to another visited network. It will then anchor to another V-LMA (V-LMA-2). The H-LMA must again be informed of the new anchoring point.

In addition, the V-LMA-1 is also informed that the MN has anchored to V-LMA-2 so that, for a limited time, if V-LMA-1 receives packets destined to MN, the V-LMA-1 may forward these packets to the V-LMA-2 according to the forwarding mechanism which will be described in the mobility routing section below.

4.4. Mobility routing

When an originating LMA (O-LMA) has intercepted a packet with a destination address HoA of an MN, it checks whether or not there is location information for this HoA in its cache.

If the HoA information in the cache memory of the O-LMA indicates that the MN is currently anchored to the destination LMA (D-LMA), it tunnels the packet to the D-LMA.

If the location information is not in the cache memory of the O-LMA, the O-LMA tunnels the packet to the H-LMA based on the HoA prefix. Each H-LMA manages a unique set of HoA prefixes, and each LMA knows which HoA prefix is owned by which H-LMA.

When the H-LMA receives a packet which is destined to an HoA belonging to its HoA prefix and which is tunneled to it by an O-LMA, but its location information indicates that the MN is currently anchored to another LMA (D-LMA), it tunnels the packet to the D-LMA.

Chan, et al. Expires July 26, 2010

[Page 12]

It also sends this location information of HoA to the O-LMA.

When the O-LMA receives the new location information from the H-LMA indicating that the HoA is currently anchored to a D-LMA, it caches this information.

If the O-LMA has no activities related to this HoA, this location information in the cache memory will time out.

If an MN has recently moved from one D-LMA (previous D-LMA) to another D-LMA (new D-LMA), The new D-LMA will send the new location information of the HoA to both the H-LMA and the previous D-LMA.

When the previous D-LMA is informed that the MN has moved to another D-LMA, it caches this location information. This cache memory will time out when its timer expires.

When the previous D-LMA receives packets for the HoA from an O-LMA, it checks its cache memory about the new location information of the MN. If the cache memory has not timed out, it tunnels the packets to the new D-LMA. Meanwhile, it sends this new location information to the O-LMA.

When an LMA receives packets for an HoA which is not anchored to itself, it drops the packet unless it is the previous D-LMA for this HoA and the cache memory of the new location has not expired.

5. Packet flow

5.1. Sending packets to mobile node

When a correspondent node (CN) first attempts to communicate with the MN using the HoA of that MN, the packet is intercepted by the LMA nearest to that CN because all LMAs are advertising the same superset of IP prefixes using anycast. We call this originating LMA (O-LMA). This O-LMA uses the HoA to look up the H-LMA of the MN and then tunnels the packet to the H-LMA. The H-LMA receives the packet and de-capsulates it to read the HoA of the MN.

If the MN is in a visited network, the $\ensuremath{\text{H-LMN}}$ will tunnel the packets to the V-LMA to which the MN is currently anchored. The V-LMA will de-capsulate the packet and use the proxy care-of address (proxy CoA) to tunnel the packet to the MN or to the mobile access gateway (MAG). Figure 7 shows the destination address at the network layer of the protocol stack of a first packet sent from the CN to the MN.

Chan, et al. Expires July 26, 2010

[Page 13]

Internet-Draft

Distributed LMA

January 2010

First packets

+ +	+	+	+ +	+	+	+ +	++	+4	+ -	+ +	+	+ -	+ +	
HoA	> HoA	HoA		HoA	HoA		HoA	HoA		HoA	HoA	>	HoA	
İİ	İ	H-LMA	>	H-LMA	V-LMA	>	V-LMA	CoA	>	CoA		ĺ	İİ	
++	+	+	+ +	+	+	+ +	++	+4	+ -	+ +	+	+ -	+ +	
CN	0.	-LMA		H-1	AM		V-LN	ΊA		MZ	AG		MN	

Figure 7. Network layer in the protocol stack of the first packet sent from a CN to a MN in a visited network showing the destination IP address as the packet traverses from the CN to the MN

Only the first few packets from the CN may encounter triangle routing. When the H-LMA receives this first packet from the O-LMA and forwards this packet to the V-LMA, it will also inform the O-LMA that the HoA is currently anchored to the V-LMA. The O-LMA keeps this location management information in a cache memory so that it may forward the packet directly to the V-LMA in future without going through the H-LMA. The V-LMA may use the proxy care-of address (proxy CoA) to directly tunnel the packets to the MN or to the mobile access gateway (MAG) (Figure 8).

Subsequent packets

+ +		+ +	++		+	+ +		+	+ +		+ +	-
HoA	>	HoA	HoA		HoA	HoA		HoA	HoA	>	HoA	
		1	V-LMA	>	V-LMA	CoA	>	CoA				
+ +		+ +	++		+	+ +		+	++		+ +	-
CN		0-	-LMA		V-LI	MA		MZ	AG		MN	

Figure 8. Network layer in the protocol stack of subsequent packets sent from CN and tunneled to V-LMA in a visited network showing the destination IP address as the packet travses from CN to MN

In the absence of traffic from the O-LMA to the HoA, the cache memory in the O-LMA may time out after a predefined period.

5.2. Changing MAG without changing V-LMA

It is possible for an MN to change its mobile access gateway (MAG) and proxy CoA while anchoring to the same V-LMA. With no change of V-LMA, packets forwarded from the O-LMA to the V-LMA are unaffected.

The MAG may change from a previous MAG to a new MAG. As proxy CoA

Chan, et al. Expires July 26, 2010 [Page 14]

subsequently changes, the V-LMA updates the mapping between HoA and proxy CoA.

If the O-LMA has been tunneling directly to the previous MAG without going through the D-LMA, the previous MAG will need to tunnel the packet to the new MAG. Meanwhile, the previous MAG will inform the O-LMA to tunnel future packets directly to the new MAG.

5.3. Changing LMA

When the movement of a mobile node during an onging session necessitates a change in its local mobility anchor from a previous D-LMA to a new D-LMA, the H-LMA will be notified to ensure that it has the correct location information. Any other LMA which is serving as an O-LMA may either forward packets to H-LMA or obtain the optimized routing information. Yet some LMA's may have cached the old location information and may continue to tunnel packets to the previous D-LMA. This situation may happen if some CN served by an O-LMA has sent packet to the MN earlier and the cache memory has not yet timed out. This situation may also happen when both the MN and the CN move and change LMAs at the same time.

We add a forwarding mechanism here. When the MN moves from one D-LMA to a new D-LMA, the new D-LMA may notify the previous D-LMA. If any packets destined to the MN reach the prevous D-LMA, the previous D-LMA will forward these packet to the new D-LMA. Meanwhile, the previous D-LMA will inform the O-LMA to tunnel future packets directly to the new D-LMA.

If the O-LMA is already tunneling directly to the previous MAG without going through the previous D-LMA, the previous MAG will need to tunnel the packets to the new MAG. Meanwhile, the previous MAG will inform the O-LMA to tunnel future packets directly to the new MAG.

5.4. Sending packets from mobile node

It is obvious that sending packets from a mobile node does not encounter the triangle routing problem. The packets addressed to a correspondent node may not always need to go through the LMA. However, it may go through the LMA to preserve location privacy. Figure 9 shows the source IP address of such a packet, which is tunneled to the O-LMA. This LMA is the closest LMA to which the MN is anchored to and will then send the packet to the correspondent node.

Chan, et al. Expires July 26, 2010

[Page 15]

+ +	+	-++	++	+ +
HoA	> Ho	A HoA	HOA HOA	> HoA
	ĺ	CoA -	> CoA	i i
++	+	-++	++	+ +
MN		MAG	O-LMA	CN

Figure 9. Network layer showing the source IP address as a packet travses from MN to CN.

6. Performance

6.1. Round trip time

In this proposal, the O-LMA will behave like a full functioned LMA for the MN once it has acquired and cached the location management information to optimize routing. The route from the CN to the MN for later packets is the same as for migrating home agents. It is therefore reasonable to say that the round trip time after the first packets is comparable to that of migrating home agents; and experiments with migrating home agents had already reported round trip times approaching that of direct routes between CN and MN [MHA].

6.2. Call setup delay

Only the first packet or first few packets may, but not always, encounter triangle routing. It is possible to query the H-LMA before sending the first packet. Alternately, a V-LMA may simply route the first packet to the packet's H-LMA.

Here, each H-LMA is responsible for its own block of IP addresses in a network to allocate to the mobile nodes registering to that network. Every LMA may be informed of which H-LMA is responsible for which address block. In other words, the O-LMA does not lack routing information even for the first packets. It lacks only optimizedroute informing. Without such information, O-LMA already knows which H-LMA is managing the HoA and may therefore immediately forward the first packets to the H-LMA without waiting for information acquisition. The routing path going through the H-LMA here is comparable to that in the case of mobile IP using the home agent in the home network only.

Triangle routing is encountered only for the first packets and only for certain configurations where the mobile node and the corresponding node are both far from the home network but are close to each other. This is a small price for not pushing the full

Chan, et al. Expires July 26, 2010

[Page 16]

location management information to all the other home agents for synchronization purpose.

The possible delay for the first packets may affect only the call setup delay. Many communication applications go through a call set up process to begin a communication session. This call setup delay customarily experienced is usually longer than the typical packet delay in an ongoing communication session. Compared with pushing mobility management information to all home agents, the distributed local mobility anchors differ only in a possible triangle routing for the first packets which may be a small overhead added only to the call setup delay.

6.3. Location update signaling overhead

Consider that there are n mobile nodes and m LMAs. If the location management information is pushed to all the LMAs, the amount of signaling in pushing the location management information to all the LMAs is proportional to n x m.

By keeping the master information at the H-LMA without pushing it to all the LMAs, the amount of signaling is proportional to n only.

6.4. Simultaneous moving problem

Because both the source and the destination nodes may be mobile, they may be changing their LMA's at the same time. In this case, the mobile node has moved from a previous LMA to a new LMA while the correspondent node has also changed its O-LMA. The O-LMA of the correspondent node may be using outdated cache information to route packets to previous D-LMA. The new D-LMA may inform the previous D-LMA to forward these packets to the new D-LMA. Meanwhile, the previous D-LMA may inform the O-LMA to route any future packets directly to the new D-LMA.

7. Interworking with legacy LMAs

The use of anycast and the need for trust relationship among the H-LMA's and V-LMA's in distributed LMA may be less challenging in a domain where the networks belong to one autonomous system or to one service provider. The service provider network may cover large and fragmented geographical areas. The MN in this domain will be reachable from any CN within this same domain. However, the CN may belong to a different domain or to a legacy network not supporting distributed LMA. This section addresses these interworking issues.

Chan, et al. Expires July 26, 2010 [Page 17]

7.1. Reachability from CN outside MN's domain

Figure 10 shows a configuration in which a CN is in a network outside the distributed-LMA domain of a MN. When the CN sends a packet to the MN, the CN's network recognizes that the IP prefix of the destination address belongs to a different domain. The network may find the shortest path for the packet to exit itself (hot potato routing) and let the packet be routed through the transit core network to the MN's domain. As it enters the MN's domain, the use of anycast in this distributed-LMA domain will cause the packet to reach the nearest LMA. This LMA is now serving as originating LMA (O-LMA) to route the packet to the MN.

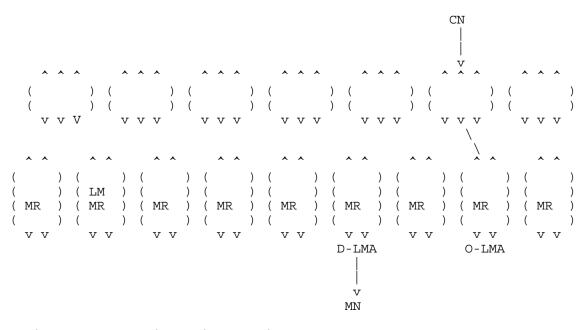


Figure 10. Configuration showing O-LMA and D-LMA for a packet sent by CN from a network outside the domain of MN.

Because routing is based on the destination address and as long as the CN is outside MN's distributed LMA domain, the above process is the same regardless of whether the CN is in a different distributed LMA domain, is in a different PMIP domain, is running MIP, or is a fixed node.

Chan, et al.

Expires July 26, 2010

[Page 18]

7.2. Sending packet to CN in a different distributed-LMA domain

Figure 11 shows a configuration in which the CN is in a different distributed-LMA domain than that of the MN. For a packet sent from the MN to the CN, the MN's domain recognizes that the IP prefix of the destination address belongs to a different domain. The network may also find the shortest path for the packet to exit itself (hot potato routing) and let the packet be routed through the transit core network to the CN's domain. As it enters the CN's domain, the use of anycast in this distributed-LMA domain will cause the packet to reach the nearest LMA. This LMA is now serving as O-LMA to route the packet to the LMA closest to the CN, which is the D-LMA serving the CN.

																										C	CN							
	•	•	•			•	•	•			•	•	•			•	•	•			0- •		AI			-	- LN				•	•	•	
((LM MR)))	(((Ν	1R)))	(((ľ	/IR)))	(((M	IR)))	(((М)))	(((/IR)))	(((M	ÍR)))
(v	v	V)	(v	v	v)	(v	v	v)	(v	v	v)	(v /	v	v)	(v	v	v)	(v	v	v)
~				~	^			^	^			~	^			^	~			~	/			~	~			•	~			^	~	
(((M	IR)))	(((LN MI)))	(((MF	ξ)))	(((MF	ξ)))	(((MR	2)))	(((MR	2)))	(((MF	ર)))	(((MR	L)))	(((MR)))
` v	v	,	`	v	v	,	`	v	v	,	`	v	v	,	`	v	v	,	`	v,		,	`	v	v	,	(v	v	,	`	v	v	,

Figure 11. Configuration showing O-LMA and D-LMA for a packet sent by MN to CN in a different distributed LMA domain.

7.3. Sending packet to a CN in a legacy PMIP domain

Figure 12 shows a configuration in which CN is in a PMIP domain not supporting distributed LMA. The CN may be physically located inside or outside the MN's distributed LMA domain. If the CN is in a network outside MN's distributed LMA domain, for a packet sent from

Chan, et al.

Expires July 26, 2010

[Page 19]

the MN to the CN, the MN's domain recognizes that the IP prefix of the destination address belongs to a different domain. The network may also find the shortest path for the packet to exit itself (hot potato routing) and let the packet be routed to the CN's network domain through the transit core network. As it enters the CN's PMIP domain, the packet will follow the PMIP routing in that domain. It may encounter triangle routing. If it uses route optimization in the PMIP domain, the CN may lose its location privacy to the MN.

It may be possible that the CN's access network is in both the MN's distributed LMA domain and the CN's own PMIP domain. Yet CN's IP prefix address is derived from the legacy LMA in CN's PMIP domain. The network will therefore route the packet to this legacy LMA, which does not support distributed LMA. It may again encounter triangle routing. If it uses route optimization in the PMIP domain, the CN may not be able to hide its location from the MN.

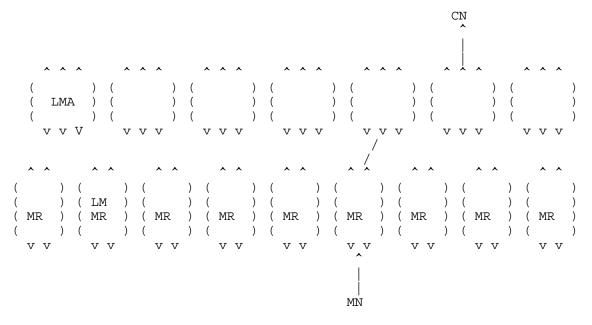


Figure 12. Configuration of sending packet from MN from a distributed-LMA domain to CN belonging to a legacy PMIP domain.

7.4. Sending packet to CN running MIP outside MN's distributed-LMA domain

Figure 13 shows a configuration in which the CN is running MIP. The IP address of the CN is derived from the CN's home network. The CN

Chan, et al.

Expires July 26, 2010

[Page 20]

may be physically located inside or outside the MN's distributed-LMA domain. In either case, the packet is routed to the CN's home network where it is intercepted by the CN's HA. Again, the packet may encounter triangle routing. If it uses route optimization defined in MIP, the CN may not be able to hide its location from the MN.

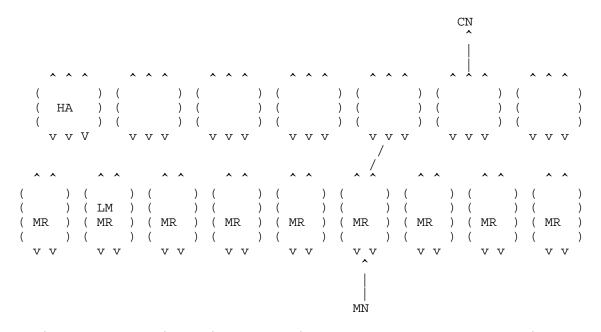


Figure 13. Configuration of sending packet from MN to CN running MIP but not supporting distributed LMA.

8. IANA Considerations

This document does not require any IANA actions.

9. Security Considerations

As in PMIP, a trust relationship is needed among the LMAs. When the O-LMA tunnels packets back to the H-LMA, the security considerations are not different from that in PMIP.

Untrusted LMAs make the network vulnerable to various attacks. An untrusted LMA may tunnel many packets to the D-LMA causing DOS attacks.

Chan, et al.	Expires July 26, 20	10 [Page 21]
--------------	---------------------	--------------

With route optimization, the H-LMA may send location information to the O-LMA which will use this information to tunnel packets directly to the D-LMA. The trust relationship between the H-LMA and the O-LMA and the protection of the location information messages are important. The protection mechanisms needed are similar to those of proxy binding updates in [GHAHA].

When the MN moves from one D-LMA to a new D-LMA, the lack of secure mechanism in sending location information update from the new D-LMA to the previous D-LMA may enable a rogue LMA to hijack the traffic. Proper trust relationships among LMAs and secured mechanisms are needed to protect these messages. These mechanisms are similar to those needed in [GHAHA].

- 10. References
- 10.1. Normative References
 - [RFC3775] Johnson, D., Perkins, C., and J. Arkko, "Mobility Support in IPv6", RFC 3775, June 2004.
 - [RFC5213] Gundavelli, S., Leung, K., Devarapalli, V., Chowdhury, K., and B. Patil, "Proxy Mobile IPv6", RFC 5213, August 2008.
- 10.2. Informative References
 - [GHAHA] Thubert, P., Wakikawa, R., and V. Devarapalli, "Global HA to HA protocol", draft-thubert-mext-global-haha-01 (work in progress), July 2009.
 - [MHA] Wakikawa, R., Valadon, G., and J. Murai, "Migrating Home Agents Towards Internet-scale Mobility Deployments", Proceedings of the ACM 2nd CoNEXT Conference on Future Networking Technologies, Lisboa, Portugal, December 2006.
 - [SMGI] Zhang, L., Wakikawa, R., and Z. Zhu, "Support Mobility in the Global Internet", Proceedings of ACM Workshop on MICNET, MobiCom 2009, Beijing, China, September 2009.

Chan, et al.

Expires July 26, 2010

[Page 22]

Authors' Addresses H Anthony Chan Huawei Technologies 1700 Alma Ave Plano, TX 75075 USA Email: anthonychan@huawei.com Frank Xia Huawei Technologies 1700 Alma Ave Plano, TX 75075 USA Email: xiayangsong@huawei.com Justin Xiang Huawei Technologies 1700 Alma Ave Plano, TX 75075 USA Email: zengjun.xiang@huawei.com Hanan Ahmed Huawei Technologies 10180 Telesis Ct. Suite 365 San Diego, CA 92121 USA Email: ahanan@huawei.com

Internet-Draft

Chan, et al. Expires July 26, 2010

[Page 23]